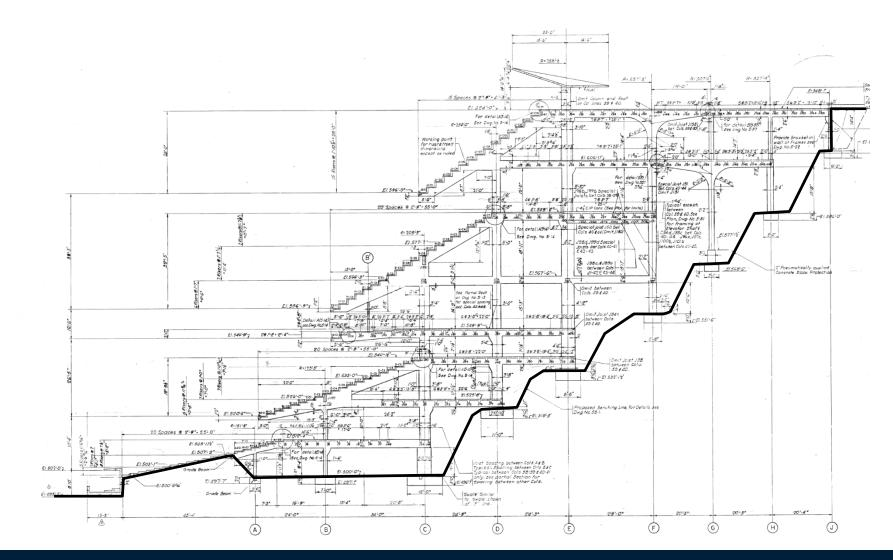
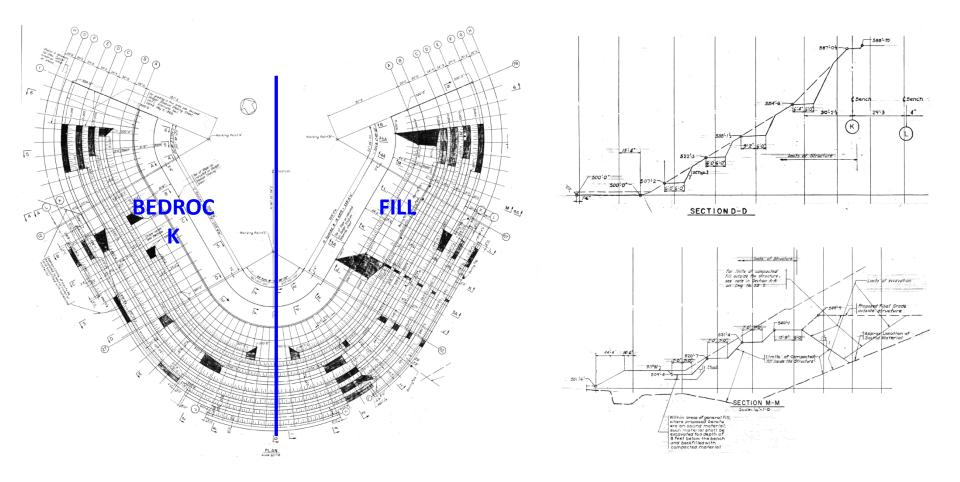




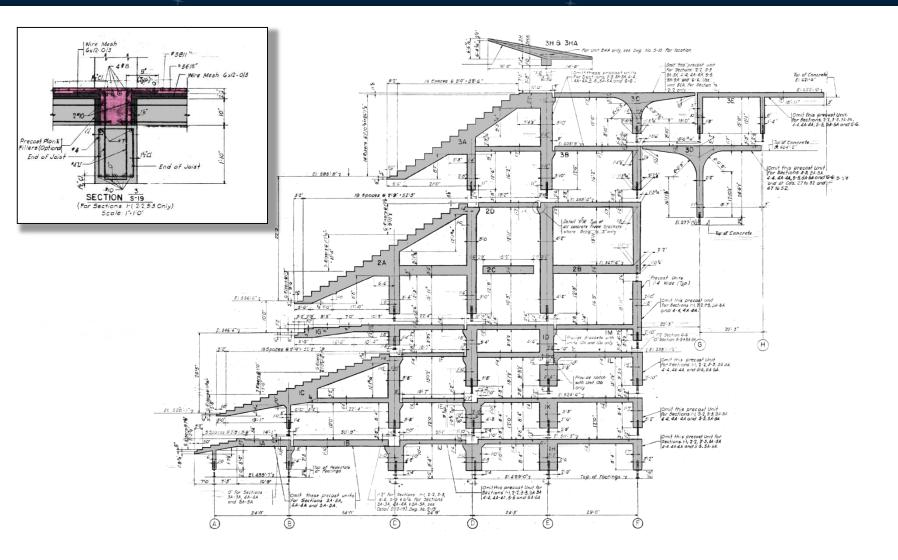
aci













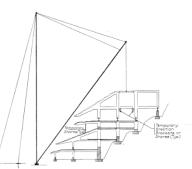


STAGE

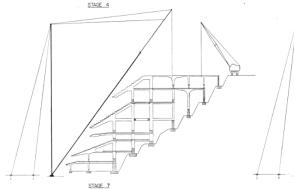


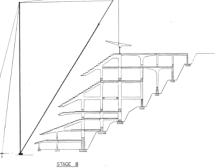


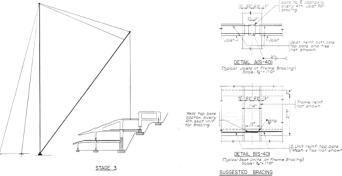
STAGE 2

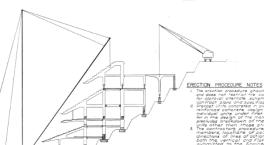


STAGE 5









STAGE 6

diselent dri like of definin dri bek-up Bolhe from diselent dri bek-up drie dri bek-up Bolhe from diselent dri bek-up drie dri bek-up dri bekter dri bek-up dri bek-up dri bek-up dri bekderendy and kompilaring bill and the fra struktur derendy and the struktur derend bill and bill bill and the fra struktur derend bill and the struktur der

to the

hangers replacing these temporary shores is developed. 8. Erection of the floor and roof systems shall follow directly behind the receivan of the frames and the

cost-infoloce and cost-in-place Joint concrete placed as soon as practical. 9. Frames shall be adequately praced perpendicular to

until the Noor system and joints of each stage hav been concreted and obtained at least 7 day Comp. Strength. The brains shall be submitted for review by

IES

and for Section 1-1, the procedure for Sections 2-2,3-3,4-4,5-5 \$6-6 is similar erc that additional or less precast units must be erected in their respective stages whi they are a sec

 For Jacation of Sections II through GG see Rions Dwg. Nots SI, through S. 10.
 For dimensions and Defails of Precest Units are Dwg. Not SUB.

 Concrete indicated thusly CED, is cast inplace joint concrete or Cast in place concrete

 VIDEL
 0.0
 A.S. DUINT
 VISTAGE

 VIDEL
 DODDER STADIUM
 VISTAGE
 VISTAGE

 VIDEL
 LOS ASELE
 LOS ASELE
 VISTAGE

 VIDEL
 VISTAGE
 VISTAGE
 VISTAGE

 VIDEL
 VISTAGE
 VISTAGE
 VISTAGE

 VIDEL
 VISTAGE
 VISTAGE
 VISTAGE

 VIDEL
 VISTAGE
 VISTAGE
 VISTAGE



















